





Photos Credits: Seiko Watch Corporation

Bridging the gap between Science and Industry



CSEM at a glance



89.2
Turnover

(Mio. CHF)

540 Employees



43
Nationalities



ĬŶĬ

212 Industrial clients



219
Patent families



Spin-Offs (since 1984)

(4

5

Our mission – Technology Development & Transfer

Development and transfer of world-class (micro-) technologies to the industrial sector – in Switzerland, as a priority – in order to reinforce its competitive advantage.

- Cooperation agreements with established companies
- Collaboration with startups
- Encouraging the creation of spin-offs from CSEM

<u>Corporate Website</u> – <u>CSEM-Videos</u> <u>Scientific & Technical Reports</u> – <u>General Annual Reports</u>

Brochure «Tools for Life Sciences»

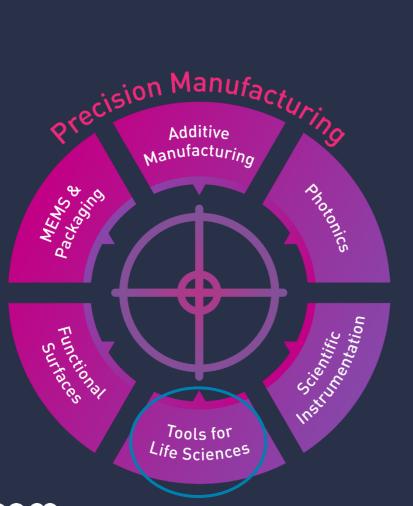


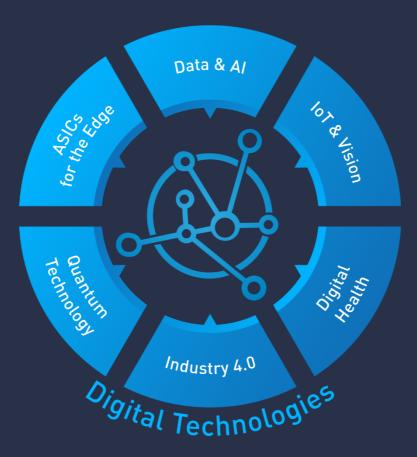
Close to industry, leveraging Swiss academic research





Technologies in focus at CSEM







:: csem

Recent success stories of technology transfer

<u>Ava</u>

Fertility bracelet

SUN bioscience

Standardized growth of organoids in large scale

Hinni

Saving water with precision leak detection system

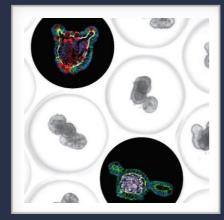
STAT Peel

Monitoring Carbon Nano-Tube Exposure

ProtoShape

Additive manufacturing advances for aerospace











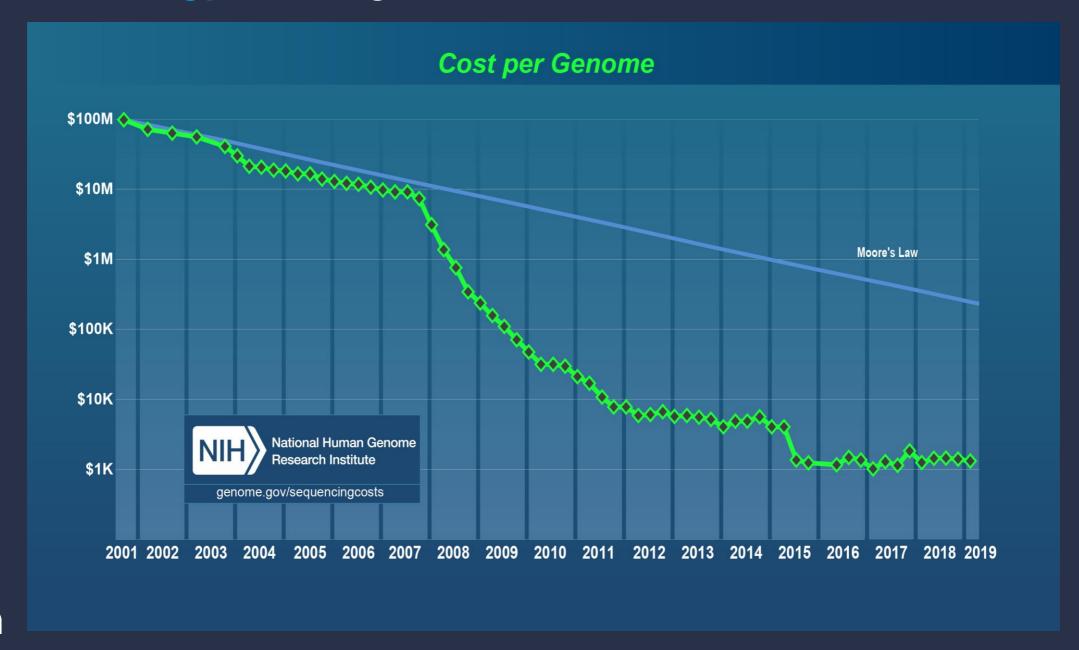








Why technology? Making better healthcare accessible





Bridging across disciplines

from the clean room to the biosafety lab

Microfluidics & flow control

Drug screening

Organoid



Microsystems

Biomaterials



Biosensors

Regenerative medicine

Diagnostics

Machine Learning

Robotics & Vision

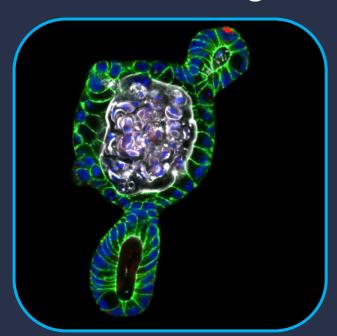


(13)


Tools for Life Sciences

« Develop new Tools by leveraging micro- and digital technologies with biology to enable innovative Life Science applications »

Cell Technologies



Biomonitoring



Lab Automation







(15

Standardized organoid production Gri3D® platform




** Automation

- Microplate custom solution
- Hydrogel microstructuration



****** Throughput

 Production of standardized organoids in large scale

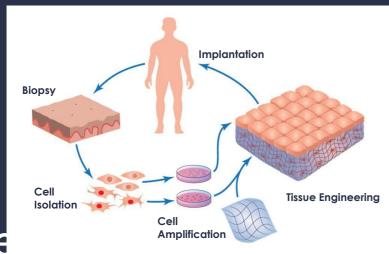




Personalized skin graft



- Cell and tissue engineering in closed environment
- Hydrogel processing & 3D cell culture
- Customized sterile labware and automated for 4 grafts in parallel









Muscle-on-Chip MuscleAnalyzer



- 3D bioprinted human muscle models
- Automated contractility
 measurement via electrical
 stimulation and optical readout

















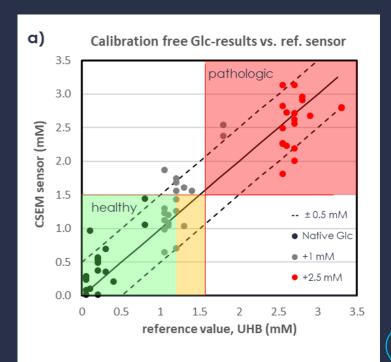


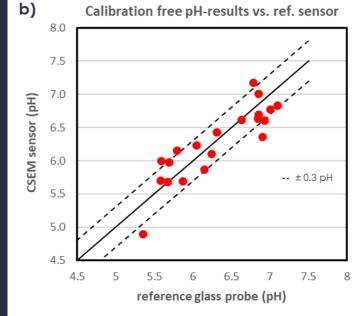
Sensor platform for point-of-care or at-home monitoring



- **# Glucose (Glc)**
- **#** рН
- Sodium (Na+)
- ** Potassium (K+)









Liquid class free multi-channel pipetting



 Air restriction control using time-pressure liquid handling

- Key advantages
 - Compact
 - Large volume range
 - Environment compensation
 - Low maintenance
 - Integrated process monitoring














Development, industrialization, & production of microfluidic devices

- 150 mm wafer MEMS foundry with ISO-9001 certification
- Expertise in all processes involved in microfluidics, including SU8 lithography, PDMS casting, wafer-level bonding, or glass machining.
- We take your concept and bring it to an industrialization level, including ramp-up production.



Success stories

Providing technology today enabling tomorrow's solutions

SUN bioscience

Standardized growth of organoids in large scale

SUNBIOSCIENCE

SIMPLInext

Silicon nitride microporous permeable insert



3Brain

Imaging through highresolution electrophysiology



IBIDI

Optical gas sensor for cell culture media



118

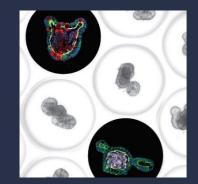
Non-invasive gas sensing in incubation chambers




INVENesis

Bioassays for drug testing in animal health























NEXT GEN ORGAN-ON-CHIP & ORGANOIDS

26 - 27 JAN 2022

GENEVA

(23)



Dr. Vincent Revol

vincent.revol@csem.ch









